# **MEP-4000/4800 Series**



## **Direct-Coupled, ControlSet® Actuators (40/80 in-lbs.)**

## Description and Application

These compact but powerful direct-coupled actuators provide tri-state or proportional control for small dampers or valves in HVAC systems. A minimum torque of 40 (MEP-40xx) or 80 (MEP-48xx) in-lbs. is available over the 95° angular rotation.

MEP-4002/4022/4802/4822 **proportional** models accept a 0–10 volts DC control signal input from a thermostat, controller, or building automation system. "**Anti-jitter**" circuitry significantly reduces hunting and needless wear on the actuator and valve packing or damper components (from unnecessary miniscule position changes caused by undamped analog input signals). A user-initiated, **automapping feature** provides more precise equipment control by reassigning the 0–10 volts DC input signal range over a reduced rotation range (from 45° to 95°). These models also feature a switch-selectable, 0–5 or 0–10 volts DC **voltage feedback output** that is proportional to the actuator position.

MEP-4001/4003/4013/4021/4801/4813/4821 tristate models are designed for use with floating thermostats, controllers, or building automation systems. The MEP-4013/4813 models feature a 10K ohm (± 10%), three-wire potentiometer feedback output. (Functionally like the MEP-4001, the MEP-4003 does not have the larger green top enclosure.)

MEP-4021/4022/4821/4822 models also have a fully adjustable, built-in SPDT **auxiliary switch**, for remote position indication or controller and equipment interface.

MEP-4002**V**/4003**V** actuators have brackets with a patent-pending, **quick-mounting** mechanism that mounts directly on VFB-43...BC and VFB-46...BC series valve bodies (or VFB-43...BX and VFB-46...BX series with HPO-5074 kit). (See "V" Models Valve Cross-Reference on page 6 for more information.)

All other actuators mount directly to 1/4- to 5/8inch (6 to 16 mm) round shafts or 1/4- to 7/16-inch (6 to 11 mm) square shafts, eliminating the need for expensive and complicated linkages. A non-rotation bracket, to prevent lateral movement, is included with each actuator. A gear disengagement button allows manual positioning of the actuator.



### Features

- Proportional models include "anti-jitter" circuitry and optional auto-mapping of the full input signal range over a reduced actuator stroke
- Switch-selectable feedback on selected models
- Fully adjustable, built-in auxiliary switch on selected models
- Removable terminals and removable 1/2-inch NPS conduit fitting (except the MEP-4003)
- Direct mounting to standard shaft sizes
- Gear disengagement button and adjustable mechanical end stop
- Valve body quick-mount option on MEP-4002V/4003V

### Models

Model	Torque		Control		Built-in Options		
Number MEP-	40 in-lbs. min. (4.5 N∙m)	80 in-lbs. min. (9 N•m)	Tri-state (Floating)	0 to 10 VDC Proportional	Feedback: 10k ohm Potentiometer	Feedback: 0–5 or 0–10 VDC	Auxiliary Switch (Adjustable, SPDT)
4001	Х		Х				
4002(V)*	Х			Х		Х	
4003(V)**	Х		Х				
4013	Х		Х		Х		
4021	Х		Х				X
4022	Х			Х		Х	X
4801		Х	Х				
4802		Х		Х		Х	
4813		Х	Х		Х		
4821		Х	Х				Х
4822		Х		Х		Х	Х
*MEP-4002V and MEP-4003V have the quick-mount option. **Functionally like the MEP-4001, the MEP-4003 and MEP- 4003V do not have the larger green top enclosure.							

NOTE: For more information on mounting, wiring, auxiliary switches, feedback/ direction selectors, and actuator/signal range reset (auto-mapping), see the MEP-4000/4800 Series Installation Guide.

### **Specifications**

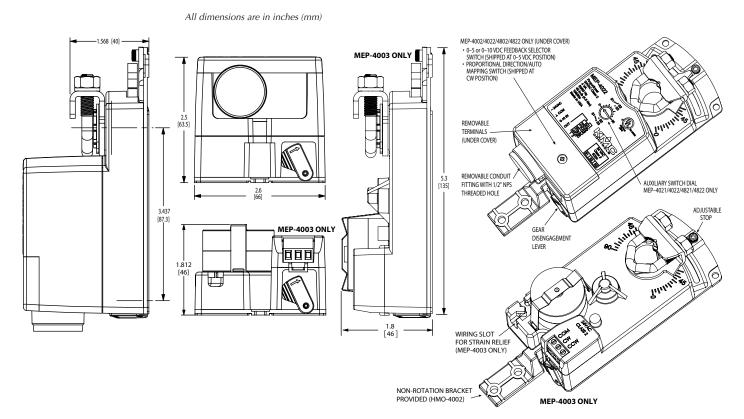
Supply Voltage 24 VAC (+20%/-15%), Class 2 **Supply Power** Tri-state, 2 VA; Proportional, 4 VA Tri-state, 24 VAC; **Control Signal** Proportional, 0 to 10 VDC 50/60 Hz Frequency **Feedback Output** Tri-state 10K ohm ±10% (on select models) 0 to 5 VDC or 0 to 10 VDC Proportional (switch selectable) Adjustable 0 to 95°, SPDT 6 A **Auxiliary Switch** resistive load (3 A motor load) @ 24 VAC (on select models) 0 to 95°, fully adjustable with **Angular Rotation** mechanical stop 90 seconds for 90° @ 60 Hz; **Motor Timing** 108 seconds for 90° @ 50 Hz (MEP-40xx) 40 in-lbs. (4.5 N•m); Torque (MEP-48xx) 80 in-lbs. (9 N • m) Mounting Direct to 1/4 to 5/8 inches (6–16 mm) round or 1/4 to 7/16 inches (6-11 mm) square shaft by adjustable "V" bolt and non-rotational bracket HMO-4002 (supplied); minimum recommended damper shaft length is 1-5/8 inches; for mounting to valves, see the Accessories section Wire clamp type; 14 to 22 AWG, Connections copper Dimensions **MEP-4003** 5.3 x 2.6 x 1.8 inches (135 x 66 x 46 mm) 5.3 (w/o handle extended) x 2.6 x MEP-4003V 2.59 inches (135 x 66 x 66 mm) **MEP-4002V** 5.3 (w/o handle extended) x 2.6 x 3.28 inches (135 x 66 x 83.2 mm) All others 5.3 x 2.6 x 2.5 inches (135 x 66 x 63.5 mm) Weight 1.1 lb. (0.50 kg) Enclosure Flame-retardant plastic Noise Level < 35 dBA max. at 1 meter Approvals UL 873 Temperature Indicating and Regulating Equipment; FCC Class B, Part 15, Subpart B;

#### **Environmental Limits**

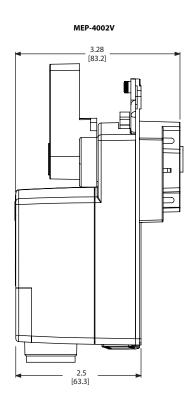
Operating	–22 to 131° F (–30 to 55° C)
Shipping	–40 to 176° F (–40 to 80° C)
Humidity	5 to 95% RH (non-condensing)

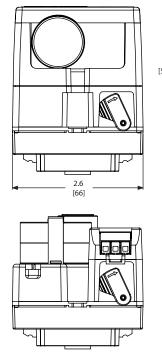
Complies with Canadian ICES-003

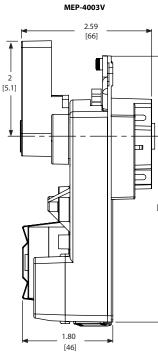
## Details

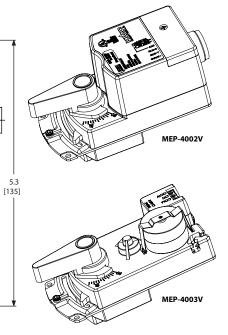


(Standard) MEP-4xxx and MEP-4003









MEP-4002V and MEP-4003V with Quick Mount

### **Accessories**

NOTE: See accessory details on this page and the next.

#### Miscellaneous

HLO-4001	Crank arm kit
HCO-1151	Weather shield kit

#### **Non-rotation Brackets**

HMO-4001	Non-rotation "T" bracket
HMO-4002	Replacement non-rotation bracket (included with actuators except MEP-4002V/4003V)
HMO-4004	Non-rotation bracket kit for VEB ball valves (without Quick

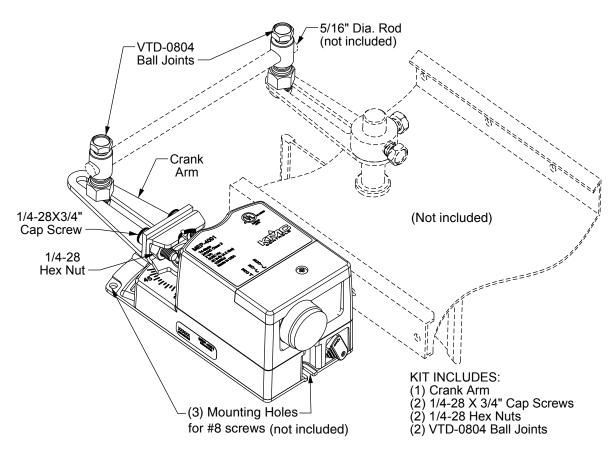
### Mount)

### **VEB-4x Series Valves Mounting/Repair Kits\***

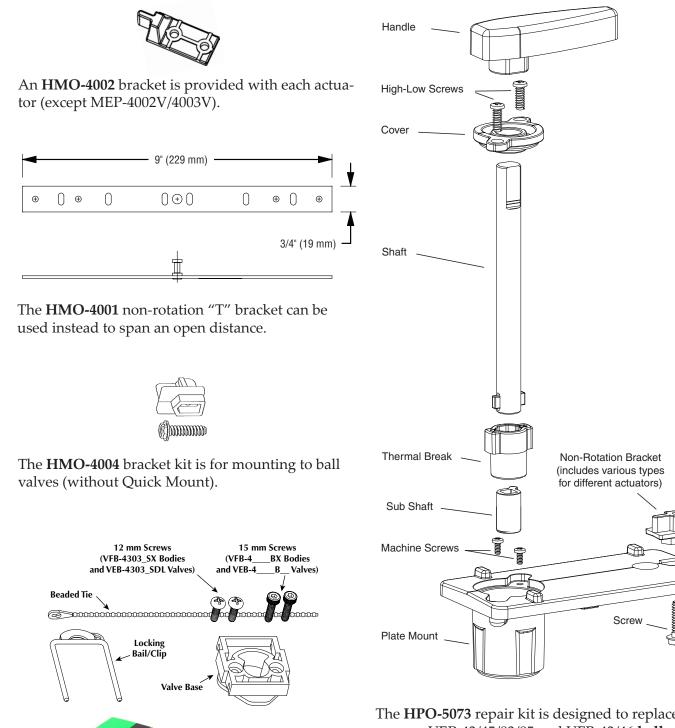
- HPO-5074 Ball valve to actuator quick mount kit for MEP-400xV actuators (only)
- HPO-5073 Ball valve to actuator repair kit for standard MEP-4000 series actuators
- \*NOTE: See *"V" Models Valve Cross-Reference on page 6* for more information.



The **HCO-1151** enclosure, consisting of a metal mounting plate, plastic cover, non-rotation bracket, plug caps, and screws, is designed to protect actuators from inclement weather.



### The HLO-4001 crank arm kit is used when direct mounting of the actuator is impractical.



The **HPO-5073** repair kit is designed to replace linkages on VEP-43/45/83/85 and VEB-43/46 **ball** valves (without Quick Mount):

- VEP-43ABB7xx through VEP-43GBB7xx
- VEP-45A1x7xx through VEP-45H4x7xx
- VEB-43/46 series ending in CK or CF

Hardware for mounting the linkage to the valve, and the actuator to the linkage, are included with the kit. The actuator must be ordered separately.

The **HPO-5074** kit is for adapting valve bodies for use with (only) "quick mounting" MEP-400x**V** actuators. MEP-400x**V** actuators have an attached handle and shaft as well as a plastic mounting bracket on the bottom of the actuator. See "*V*" *Models Valve Cross-Reference on page 6* for more information.

HPO-5074 assembled

on a Valve Body and an MEP-4002V

### "V" Models Valve Cross-Reference

MEP-4002**V**/4003**V** actuators have brackets with a patent-pending, **quick-mounting** mechanism that mounts directly on VFB-43...BC and VFB-46...BC series valve bodies (or VFB-43...BX and VFB-46...BX series with the HPO-5074 kit).

NOTE: These "V" actuators were installed in VEB-43...CF, VEB-43...CK, VEB-46...CF, and VEB-46...CK valves starting in mid-June 2011 (date codes 11166 and later). Replacement actuators for valves before this date code would be MEP-4002/4003.

#### See the HPO-5074 installation guide and the VEB-43 and VEB-46 series data sheets for additional information.

With the HPO-5074 kit, MEP-4002V/4003V actuators can be mounted on the following KMC and other valve bodies:

MEP-4002V Actuator Installed on VEB-43 Series Valve Body with HPO-5074 Quick-Mount Adapter Kit



(below actuator on models without "V" actuators or on the side of the valve on models with "V" Actuators)

Typical Application	3-Way H/C Water	2-Way H/C Water	2-Way PIC-V H/C Water	2-Way Steam (to 30 psi)		
KMC Valve Body	VFB-46BX, VFB-46B <b>C</b> *	VFB-43BX, VFB-43B <b>C</b> *	N/A	VFB-4303_SX		
KMC Valve	VEB-46B	VEB-43B		VEB-4303_SDL		
Valve Solutions (VSI)	UR3 Series	UR2 Series	SPV Series	75 Series		
Griswold	UR3 Series	UR2 Series	SPV Series			
Delta Control Products	ST Series	ST Series	ATI Series			
Honeywell	VBN3 Series	VBN2 Series	NT/A	N/A		
Siemens	599 Series	599 Series	N/A			
*VFB-4BC valve bodies come with the HPO-5074 already installed.						

KMC Controls, Inc. 19476 Industrial Drive New Paris, IN 46553 574.831.5250 www.kmccontrols.com info@kmccontrols.com